3M Scotch-Weld[™] Structural Plastic Adhesive DP8005 Off-White • DP8005 Black

Technical Data February, 2016

Product Description

3MTM Scotch-WeldTM Structural Plastic Adhesive DP8005 is a two-part acrylic-based adhesive (10:1 ratio by volume) that can bond many low surface energy plastics, including many grades of polypropylene, polyethylene, and TPO's *without special surface preparation*.

3MTM Scotch-Weld Adhesive DP8005 can replace screws, rivets, plastic welding, and two-step processes which include chemical etchants, priming or surface treatments in many applications.

Features

- Ability to Bond Dissimilar Substrates
- Ability to Structurally Bond Polyolefins
- Room Temperature Cure
- Excellent Water and Humidity Resistance
- Very Good Chemical Resistance
- One Step Process No Pre-Treatment of the Substrates Needed
- Solvent-free Adhesive System
- Convenient Hand-Held Applicator System
- Contains 0.008" glass beads for bondline thickness control
- Available in Bulk

Structural Plastic Adhesive

DP8005 Off-White • DP8005 Black

Typical Uncured Physical Properties

Note: The following technical information and data should be considered representative or typical only and should not be used for specification purposes.

Product		3M™ Scotch-Weld™ Structural Plastic Adhesive DP8005		
		Off-White	Black	
Color	Base (B)	Amber	Black	
	Accelerator (A)	White	White	
Lbs./gal.	Base (B)	8-8.4	8-8.4	
	Accelerator (A)	8.75-9.15	8.75-9.15	
Viscosity (cPs.) ⁽¹⁾	Base (B)	17,000-30,000	15,000-30,000	
	Accelerator (A)	35,000-55,000	35,000-55,000	
Base Resin	Base (B)	Methacrylate	Methacrylate	
	Accelerator (A)	Amine	Amine	
Mix Ratio (B:A)	By Volume	10:1	10:1	
	By Weight	9.16:1	9.16:1	
Full Cure Time @ 73°F (23°C)		8-24 hrs.		
Time to Handling Strength (minimum of 50 psi shear at 73°F/23°C)		2-3 hrs.		
Work Life at 73°F (23°C)		2.5-3 min.		

⁽¹⁾ Viscosity obtained by Brookfield, DV-II, #7 Spindle, 20 rpm at 75°F (24°C).

Typical Cured Physical Properties

Note: The following technical information and data should be considered representative or typical only and should not be used for specification purposes.

Product	3M™ Scotch-Weld™ Structural Plastic Adhesive DP8005	
	Off-White	Black
Color	Yellow	Black
Shore D Hardness (ASTM D-2240)	55	60
Mechanical Properties ⁽²⁾		
Strain at Peak Load	5.3%	4.5%
Stress at Peak Load (psi)	1889	1692
Modulus at 1% Strain (psi)	85,669	58,782
Tg onset (°C) ⁽³⁾	33	
Coefficient of Thermal Expansion (ppm/°C)(3)		
Below Tg 125 Above Tg 170		

⁽²⁾ Mechanical properties obtained using a Sintech 5GL Mechanical Tester. Approximate dimensions of the test specimen was 1.5" x 0.5" x 0.3". Elongation was determined by crosshead displacement. The crosshead velocity was 0.5"/min.

The accelerator formula is common to both Scotch-Weld Adhesive DP8005 Off-White and DP8005 Black

⁽³⁾ Tg and CTE determined by TMA -40°F to 249°F (-40°C to 120°C) at 10°F (5°C)/min. (after 2 heat cycles).

Structural Plastic Adhesive

DP8005 Off-White • DP8005 Black

Typical Performance Characteristics Note: The following technical information and data should be considered representative or typical only and should not be used for specification purposes.

Overlap Shear Strength (4), tested @ 73°F (23°C)

111111111111111111111111111111111111111		h-Weld™ Structural Adhesive DP8005	
	Off-White	Black	
Substrate	OLS (psi)	OLS (psi)	
HDPE	1100 SF	1100 SF	
PE	1075 SF	875 SF	
PP	1100 SF	1150 SF	
UHMWPE	750 SF	750 SF	
LDPE	400 SF	400 SF	
ABS	1525 SF	1575 SF	
Polycarbonate	850 SF	1100 AF	
Plexiglass (PMMA)	950 SF	1075 SF	
PVC	2050 SF	1900 SF	
HIPS	550 SF	575 SF	
Green FRP	2475 CF	2500 CF	
PTFE	250 AF	200 AF	
Polystyrene	775 SF	750 SF	
Glass (3/16" thick)	650 SF	525 SF	
Gel Coat (3/16" thick)	1500 SF	1425 SF	
Copper (1/16" thick)	2275 CF	2050 CF	
Aluminum (1/16" thick)	2275 CF	2075 CF	
Cold-Rolled Steel (1/32" thick)	2500 AF	2275 CF	
304 Stainless Steel (1/32" thick)	2300 CF	1100 AF	
HDPE/HDG	975 SF (HDPE)	850 MM	
HDPE/Galvanealed	950 SF (HDPE)	1025 SF (HDPE)	
HDPE/CRS (non-abraded CRS)	950 SF (HDPE)	1025 MM	
Oily HDG	2150 CF	1225 MM	

SF = Substrate Failure/Break/Yield

CF = Cohesive Failure

AF = Adhesive Failure

MM = Mixed (Mode of AF and CF)

⁽⁴⁾ Overlap Shear Test Method: Overlap shear test for adhesion determined in accordance to ASTM D1002. Sampe dimenions were 1" x 4" x 1/8" (unless other thicknesses indicated) with an overlap area of 1" x 1/2". Plastics and glass substrates were cleansed with isopropyl alcohol (IPA) wipes; metal substrates were abraded with 150-grit sandpaper and cleansed with methyl ethyl ketone (MEK) wipes. All bonds were allowed to cure for a minimum of 48 hours at 73°F (23°C) before tested. Data were collected using a Sintech 5GL Mechanical Tester with the 2000-lb or 5000-lb load cells. Test rate was 2"/min. for plastic bonds, and 0.1"/min. for metal and glass bonds at 73°F (23°C).

Structural Plastic Adhesive

DP8005 Off-White • DP8005 Black

Typical Performance Characteristics (continued) Note: The following technical information and data should be considered representative or typical only and should not be used for specification purposes.

T-Peel Strength (5), tested @ 73°F (23°C)

Product	3M™ Scotch-Weld™ Structural Plastic Adhesive DP8005	
Substrate	Off-White	Black
HDPE	17 pli SF	9 C sh

SF = Substrate Failure/Break/Yield

C sh = Cohesive but shocky

Environmental & Chemical Exposure Test on HDPE (6) All Exposure Times 14 Days Unless Otherwise Noted

All Temperatures are Room Temperature Unless Otherwise Noted

Product	3M™ Scotch-Weld™ Structural Plastic Adhesive DP80005	
	Off-White	Black
Condition	Overlap Shear (psi)	Overlap Shear (psi)
Control - no chemical exposure	1100 SF	1100 SF
160°F (71°C)/100% RH	950 MM	950 MM
160°F (71°C) Water Soak	975 CF	1000 SF
Room Temperature Salt Water Soak (5% by wt.)	1100 SF	975 SF
160°F (71°C)/100% RH Salt Water Soak (5% by wt.)	925 CF	925 CF
NaOH (10% by wt.)	1075 SF	1025 SF
HCI (16% by vol.)	1100 SF	1000 SF
Isopropyl Alcohol	950 SF	1000 SF
Antifreeze Coolant	1000 SF	1025 SF
Gasoline	325 CF	450 CF
Diesel Fuel	1050 SF	950 SF
Toluene	25 CF	50 CF
Acetone	100 CF	200 CF

SF = Substrate Failure/Break/Yield CF = Cohesive Failure AF = Adhesive Failure MM = Mixed (Mode of AF and CF)

OLS Bond Strengths at Elevated Temperatures (7)

Product	3M [⊤]	3M™ Scotch-Weld™ Structural Plastic Adhesive DP8005			
Test Temperature	Off-White (HDPE)	Black (HDPE)	Off-White (Green-FRP)	Black (Green-FRP)	
-20°F (-29°C)	750 CF	875 CF	975 AF	900 AF	
73°F (23°C)	1100 SF	1100 SF	2475 AF	2450 AF	
120°F (49°C)	700 CF	700 CF	1875 MM	1550 MM	
150°F (66°C)	500 CF	475 MM	1150 MM	1025 MM	
180°F (82°C)	300 CF	300 MM	750 MM	975 MM	

OLS bond strength expressed in psi.

 $^{(5) \ \ \}text{Peel tests on 0.02" thick HDPE, 0.017" bondline thickness, 8" x 1" in T-peel mode at a rate of 2.0"/min.}$

⁽⁶⁾ Environmental tests were conducted by immersing bonded coupons of HDPE and subsequent testing in accordance with footnote 4.

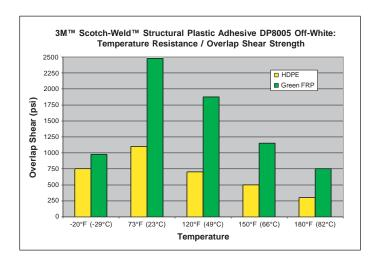
⁽⁷⁾ Temperature resistance tests were conducted at specified temperature in accordance with footnote 4.

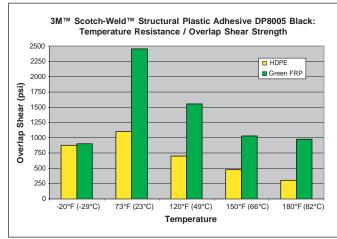
Structural Plastic Adhesive

DP8005 Off-White • DP8005 Black

Temperature Resistance

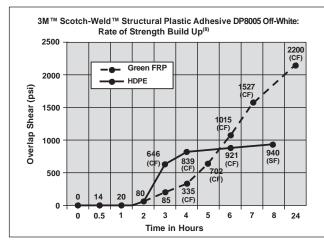
Note: The following technical information and data should be considered representative or typical only and should not be used for specification purposes.

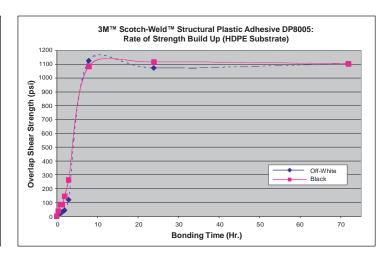




Typical Rate of Strength Build-Up⁽⁸⁾

Note: The following technical information and data should be considered representative or typical only and should not be used for specification purposes.





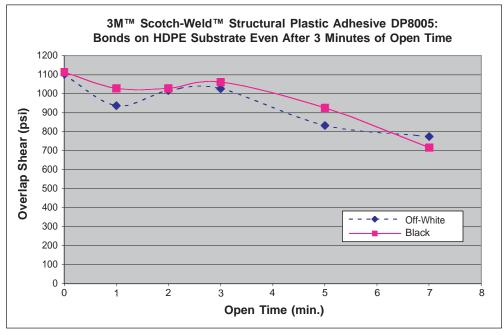
(8) Rate of strength testing done using overlap shear test described in footnote 4.

Structural Plastic Adhesive

DP8005 Off-White • DP8005 Black

Times and Substrates (9)

Note: The following technical information and data should be considered representative or typical only and should not be used for specification purposes.



(9) Open Time Overlap Shear Test done using test method described in footnote 4.

Suggested Substrates

Note: The following suggestions are based on laboratory tests on typical grades of the listed substrates. Because of the many combinations of process aids and additives that are used with plastic substrates, the user is responsible for determining whether 3MTM Scotch-WeldTM Structural Plastic Adhesive DP8005 is appropriate for a given application.

Potential Primary Surfaces	Polypropylene (PP) Polyethylene (PE, HDPE, LDPE)	
Potential Secondary Surfaces	Fiber Reinforced Plastic (FRP) Polycarbonate (PC) Wood Aluminum Glass Thermoplastic Elastomers (TPE)	PVC ABS Acrylic (PMMA) Polystyrene Concrete Metals
Not Recommended Surfaces Inconsistent results have been exhibited with substrates that contain oils and anti-stats. PTFE Silicone Surfaces Surfaces Containing Mold-Release Agents Polyimide Nylons		e Agents

Structural Plastic Adhesive

DP8005 Off-White • DP8005 Black

Handling/Curing Information

Directions for Use:

Important: Use only the specified 3MTM EPXTM Plus II Applicator system or appropriate meter mix equipment to ensure the proper 10:1 mix ratio and mix. Hand mixing is not recommended and may result in unpredictable results.

1) Apply adhesive to clean, dry substrates, which are free of loose paint, oxide films, oils, dust, mold release agents and all other surface contaminants. See the Surface Preparation section for specific substrate preparation methods.

45 ml Cartridge:

Place duo-pak cartridge in EPX applicator. Twist to remove cap. Dispense and discard a small amount of adhesive to assure even ratio and free flow. Clear orifice if necessary. Use only orange 10:1 mixing nozzle by: (a) aligning nozzle onto cartridge tip, and (b) twist the gray nut into place. Dispense and discard a small amount of adhesive through nozzle until the adhesive is mixed.

490 ml Cartridge:

While holding duo-pak cartridge in an upright position, unscrew the plastic nut and remove and discard the cartridge plug. Place cartridge in a 10:1, 490 ml EPX applicator.

Clean orifice if clogged; dispense and discard a small amount of adhesive to even pistons. Attach 10:1 EPX mixing nozzle by:

- (a) sliding the nozzle onto the cartridge orifice;
- (b) screwing the plastic nut back onto the cartridge to secure the nozzle. Dispense and discard a small amount of adhesive until the mixed adhesive has a milky white appearance. If adhesive is clear, check the small orifice for debris or flow.

Meter-Mix Equipment:

Follow manufacturer's precautions, directions for use, and recommendations.

- 2) After the adhesive is applied, substrates must be mated within the worklife of the adhesive, 2-2.5 minutes or sooner for one-sided applications. Adhesive thickness less than .005" will yield unpredictable results. The joint design of the substrates should facilitate a .005" to .008" adhesive thickness at the bondline. Adhesive contains .008" micropheres for this purpose.
- 3) The bonded surfaces should be fixtured, or clamped, for at least 2 hours. The clamping pressure should be sufficient to keep the surfaces in contact during cure (typically 4-8 psi). Plastic parts can be designed to be self-fixturing, negating the need for external fixturing.

Note: Heating the bondline to 150-175°F (66-80°C) for 30 minutes will speed up curing. The parts should be dwelled for a minimum of 10 minutes at room temperature prior to heating to allow more adhesive penetration into the substrates before heat-accelerated cure.

Structural Plastic Adhesive

DP8005 Off-White • DP8005 Black

Handling/Curing Information (continued)

4) Cured adhesive appearance: the adhesive will yellow with time; a rippling effect in the adhesive as it cures is normal and indicates that the adhesive is mixed properly and curing normally.

Approximate Coverage – By Size of Container [Figures do not include nozzle waste]

Bead Size	Linear ft per 45 ml	Linear ft per 490 ml	Linear ft per mixed gallon
1/2"	2.4	26	196
3/8"	4.5	45	350
1/4"	10.5	102	785
1/8"	37.2	405	3,130
1/16"	147.7	1600	12,240

Coverage in square feet – (.008" bond line) [Figures do not include nozzle waste]

Square ft per 45 ml	Square ft per 490 ml	Square ft per mixed gallon
2.5	49	200

Surface Preparation

3MTM Scotch-WeldTM Structural Plastic Adhesive DP8005 can bond polypropylene, polyethylene and other thermoplastic polyolefins without special surface preparation. However, all substrates should be clean, dry and free of paint, oxide films, oils, dust, mold release agents and other surface contaminants. The amount of surface preparation directly depends on the bond strength and environmental resistance desired by the user.

The following cleaning methods are suggested for common surfaces.

Steel and Aluminum

- 1) Wipe free of dust with oil-free solvent such as acetone or isopropyl alcohol.
- 2) Sandblast or abrade using clean fine grit abrasives (150 grit or finer).
- 3) Wipe again with solvent to remove loose particles.
- 4) If a primer is used, it should be applied within 4 hours after surface preparation (or see instructions pertinent to a specific primer).

Note: Aluminum may also be acid etched. Follow the manufacturer's precautions and directions for this procedure.

Plastic/Rubber

- 1) Wipe with isopropyl alcohol.*
- 2) Abrade using fine grit abrasives (150 grit or finer).
- 3) Remove residue by wiping again with isopropyl alcohol.*
- 4) Allow solvent to evaporate before use.

*Note: When using solvents, be sure to extinguish all ignition sources and follow the manufacturer's precautions and directions for use.

$3M^{\text{\tiny TM}}$ Scotch-Weld $^{\text{\tiny TM}}$

Structural Plastic Adhesive

DP8005 Off-White • DP8005 Black

Surface Preparation (continued)	Thermoplastic Polyolefin (TPO) 1) Wipe with isopropyl alcohol.*
	2) Allow solvent to evaporate before use.
	Glass1) Solvent wipe surface using acetone or isopropyl alcohol.*2) Allow solvent to evaporate before use.
	*Note: When using solvents, be sure to extinguish all ignition sources and follow the manufacturer's precautions and directions for use.
Storage	For maximum shelf life, store duo-pak cartridges and bulk containers at 40°F (4°C) or below.
Shelf Life	When stored at the recommended temperatures in the original unopened containers, this product has a shelf life of twelve months from date of shipment.
Precautionary Information	Refer to Product Label and Material Safety Data Sheet for health and safety information before using this product. For additional health and safety information, call 1-800-364-3577 or (651) 737-6501.
Technical Information	The technical information, recommendations and other statements contained in this document are based upon tests or experience that 3M believes are reliable, but the accuracy or completeness of such information is not guaranteed.
Product Use	Many factors beyond 3M's control and uniquely within user's knowledge and control can affect the use and performance of a 3M product in a particular application. Given the variety of factors that can affect the use and performance of a 3M product, user is solely responsible for evaluating the 3M product and determining whether it is fit for a particular purpose and suitable for user's method of application.
Warranty, Limited Remedy, and Disclaimer	Unless an additional warranty is specifically stated on the applicable 3M product packaging or product literature, 3M warrants that each 3M product meets the applicable 3M product specification at the time 3M ships the product. 3M MAKES NO OTHER WARRANTIES OR CONDITIONS, EXPRESS OR IMPLIED, INCLUDING, BUT NOT LIMITED TO, ANY IMPLIED WARRANTY OR CONDITION OF MERCHANTABILITY OR FITNESS FOR A PARTICULAR PURPOSE OR ANY IMPLIED WARRANTY OR CONDITION ARISING OUT OF A COURSE OF DEALING, CUSTOM OR USAGE OF TRADE. If the 3M product does not conform to this warranty, then the sole and exclusive remedy is, at 3M's option, replacement of the 3M product or refund of the purchase price.
Limitation of Liability	Except where prohibited by law, 3M will not be liable for any loss or damage arising from the 3M product, whether direct, indirect, special, incidental or consequential, regardless of the legal theory asserted, including warranty, contract, negligence or strict liability.
	(ISO 9001)



Industrial Adhesives and Tapes Division

3M Center, Building 225-3S-06 St. Paul, MN 55144-1000 800-362-3550 • 877-369-2923 (Fax) www.3M.com/structuraladhesives

This Industrial Adhesives and Tapes Division product was manufactured under a 3M quality system registered to ISO 9001:2000 standards.



Мы молодая и активно развивающаяся компания в области поставок электронных компонентов. Мы поставляем электронные компоненты отечественного и импортного производства напрямую от производителей и с крупнейших складов мира.

Благодаря сотрудничеству с мировыми поставщиками мы осуществляем комплексные и плановые поставки широчайшего спектра электронных компонентов.

Собственная эффективная логистика и склад в обеспечивает надежную поставку продукции в точно указанные сроки по всей России.

Мы осуществляем техническую поддержку нашим клиентам и предпродажную проверку качества продукции. На все поставляемые продукты мы предоставляем гарантию.

Осуществляем поставки продукции под контролем ВП МО РФ на предприятия военно-промышленного комплекса России, а также работаем в рамках 275 ФЗ с открытием отдельных счетов в уполномоченном банке. Система менеджмента качества компании соответствует требованиям ГОСТ ISO 9001.

Минимальные сроки поставки, гибкие цены, неограниченный ассортимент и индивидуальный подход к клиентам являются основой для выстраивания долгосрочного и эффективного сотрудничества с предприятиями радиоэлектронной промышленности, предприятиями ВПК и научно-исследовательскими институтами России.

С нами вы становитесь еще успешнее!

Наши контакты:

Телефон: +7 812 627 14 35

Электронная почта: sales@st-electron.ru

Адрес: 198099, Санкт-Петербург,

Промышленная ул, дом № 19, литера Н,

помещение 100-Н Офис 331